## THE CASE FOR AANAPISIS



Asian American and Native American Pacific Islander Serving Institutions (AANAPISIs) play a unique role in supporting low-income, first generation Asian and Pacific Islander American (APIA) students. As federally designated Minority Serving Institutions (MSI), AANAPISIs cultivate environments that promote the success of underserved APIA students by attending to their distinct needs. In order to advance postsecondary equity and workforce outcomes for the rapidly increasing APIA student population, it is critical to understand the true diversity of this community.

#### **A DIVERSE AND GROWING COMMUNITY**



APIAs are the Fastest-Growing Racial Group



**Ethnicities Represented** 

On track to being the Largest Immigrant Group in the U.S. by 2055 (46 Million)



### **DIVERSE NEEDS AMONG APIA GROUPS**

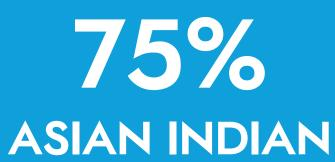
Educational attainment varies widely among APIA ethnic groups.


More than 60% of Bhutanese and Burmese have Limited English Proficiency (LEP) and almost half of Vietnamese, Nepalese, Bangladeshi and Chinese are also LEP.

#### **Bachelor Degree Attainment by Ethnic Group:**









## **AANAPISIS: REACH & IMPACT**

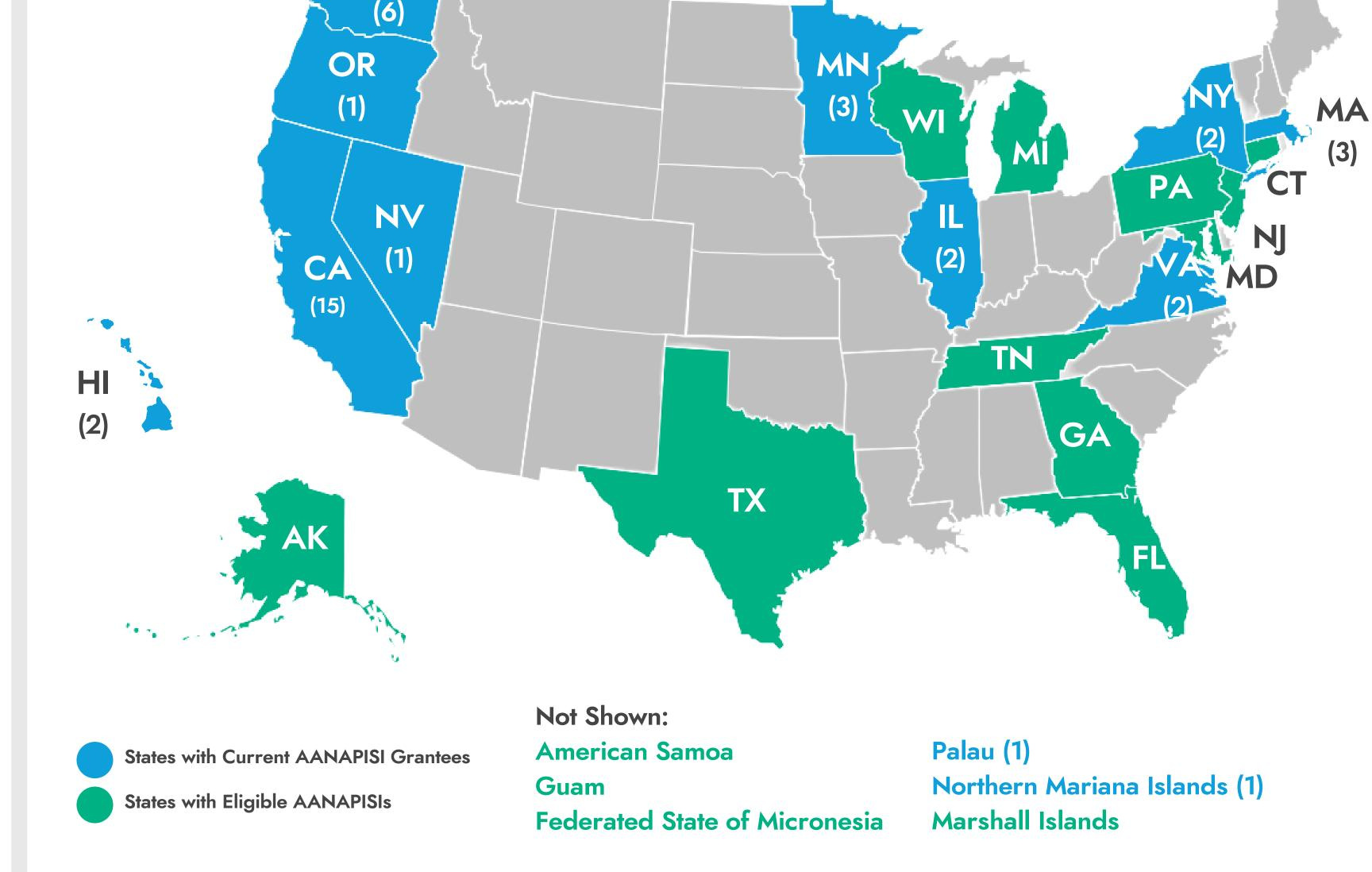
Eligible AANAPISIs must meet several criteria as outlined in Section 312(b) of the Higher Education Act, which include: 1) Undergraduate enrollment is at least 10 percent APIA students, 2) Enrollment of at least 50 percent of students with low-economic background, and 3) institutions maintain low average of educational and general expenditures.







Out of 200 Eligible AANAPISI Institutions, only 39 (20%) are current AANAPISI Grantees



# Funding

As AANAPISIs continue to be the least funded MSI designation, underrepresented AA&NHPIs remain one of the most underserved college student populations in the United States and U.S. Affiliated Pacific Islands.\*

> \$2,219,750 \$2,062,457

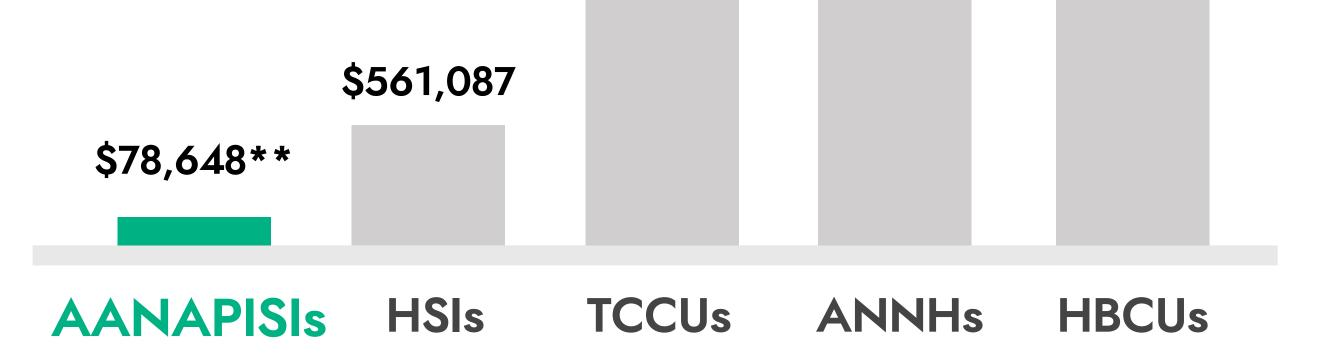
\$4,614,354

## Impact



While AANAPISI\*\*\* campuses make up only 6.1 percent of all U.S. colleges and universities, they enroll NEARLY HALF of all AANHPI students in the country.

"AANAPISIs provided me with a community by supporting programs such as the Full Circle Project which not only helped me embraced my Asian American identity, but also shaped me into a confident leader and student that I am today."



- Jomari Fernandez

#### California State University, Sacramento

\*This figure is presented not to promote competition or invalidate necessary funding among MSIs. Rather, it is intended to demonstrate the limited funding AANAPISIs have and continue to receive. It is critical to note, any increase in AANAPISI funding should not come at the expense of other MSIs' current or potential federal financial support.

\*\*Nguyen, M.H., Gogue, D.T.L., Espinoza, K.J.C., Neilson, P., Venturanza, R.J. (2022). Celebrating 15 Years of Asian American and Native American Pacific Islander-Serving Institutions: Exploring How Colleges and Universities Become AANAPISIs; Serve Asian American, Native Hawaiian, and Pacific Islander Students; and Institutionalize Their Initiatives. Washington, DC: APIA Scholars

\*\*\*Includes past & current grantees and all eligible past and current AANAPISIs